





Crime rate in Urbana, Illinois (IL): murders, rapes, robberies, assaults, burglaries, thefts, auto thefts, arson, law enforcement employees, police officers, crime map

Back to: <u>Urbana main page</u>, <u>Illinois</u>, <u>Illinois smaller cities</u>, <u>Illinois small towns</u>, <u>Illinois forum</u>, <u>All U.S. Cities</u>.



Jump to a detailed profile or search site with



Business Search 14 Million Businesses in 12,000 Categories

Find:

Near:

						ates in U		y Year					
Туре	2000	2001	2002	2003	2004	2005	2006	2007	2008	2009	2010	2011	2012
Murders	1	0	2	2	2	2	0	1	2	1	0	1	0
(per 100,000)	(2.7)	(0.0)	(5.4)	(5.2)	(5.2)	(5.1)	(0.0)	(2.6)	(4.9)	(2.5)	(0.0)	(2.4)	(0.0)
Rapes (per 100,000)	24 (65.9)	12 (32.1)	32 (85.6)	32 (83.7)	20 (51.6)	22 (56.2)	16 (41.6)	23 (59.5)	21 (51.8)	27 (66.6)	30 (75.4)	37 (89.4)	20 (48.1)
Robberies (per 100,000)	44 (120.9)	38 (101.7)	42 (112.4)	42 (109.8)	58 (149.8)	76 (194.0)	39 (101.4)	44 (113.8)	44 (108.5)	38 (93.7)	83 (208.6)	86 (207.9)	68 (163.7)
Assaults (per 100,000)	241 (662.2)	298 (797.6)	274 (733.4)	274 (716.5)	317 (818.6)	266 (679.0)	268 (696.8)	303 (783.8)	295 (727.5)	273 (673.2)	64 (160.9)	74 (178.9)	60 (144.4)
Burglaries (per 100,000)	259 (711.6)	335 (896.6)	346 (926.1)	346 (904.8)	362 (934.8)	362 (924.0)	408 (1,060.8)	285 (737.2)	275 (678.2)	243 (599.3)	343 (862.2)	382 (923.3)	416 (1,001.5)
Thefts (per 100,000)	1,038 (2,852.0)	1,103 (2,952.2)	842 (2,253.6)	842 (2,201.8)	1,086 (2,804.4)	1,228 (3,134.4)	1,071 (2,784.5)	939 (2,429.0)	917 (2,261.4)	797 (1,965.5)	898 (2,257.2)	1,055 (2,549.9)	974 (2,344.9)
Auto thefts (per 100,000)	52 (142.9)	42 (112.4)	48 (128.5)	48 (125.5)	55 (142.0)	37 (94.4)	42 (109.2)	39 (100.9)	39 (96.2)	23 (56.7)	28 (70.4)	23 (55.6)	53 (127.6)
Arson (per 100,000)	2 (5.5)	5 (13.4)	5 (13.4)	5 (13.1)	4 (10.3)	7 (17.9)	6 (15.6)	2 (5.2)	4 (9.9)	4 (9.9)	6 (15.1)	8 (19.3)	13 (31.3)

Fisher:

City- data.com crime rate (higher means more crime, U.S. average = 301.1)	16.2 406.6 440.1	437.6 389.3 392.3	367.3 339.0 305.0	338.5 284.7
---	------------------	-------------------	-------------------	-------------

City-data.com crime rate counts serious crimes and violent crime more heavily. It adjusts for the number of visitors and daily workers commuting into cities.

According to our research of Illinois and other state lists there <u>were 86 registered sex</u> <u>offenders living in Urbana, Illinois</u> as of November 18, 2014.

The ratio of number of residents in Urbana to the number of sex offenders is 484 to 1.

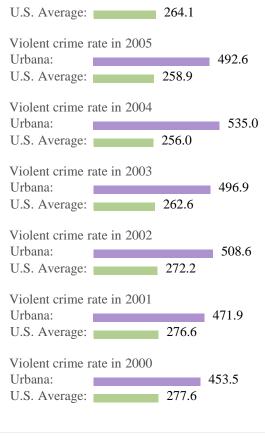
See how dangerous Urbana, IL is compared to nearest cities:

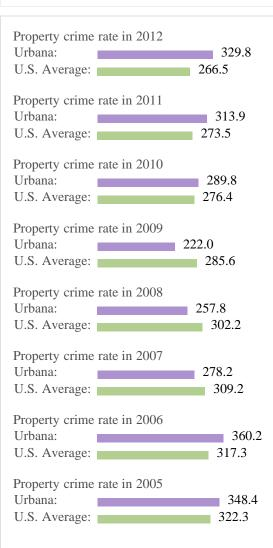
(Note: Higher means more crime)

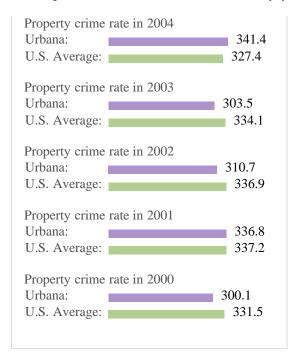
Urbana: 284.7 Champaign: 386.7 Tolono: 134.4 Thomasboro: 530.3 83.2 Mahomet: Ogden: 57.9 Homer: 41.7 Rantoul: 378.3

247.9

Violent crime rate in 2012 Urbana: 198.1 U.S. Average: 214.0 Violent crime rate in 2011 Urbana: 281.7 U.S. Average: 214.1 Violent crime rate in 2010 Urbana: 254.8 U.S. Average: 223.2 Violent crime rate in 2009 445.7 Urbana: U.S. Average: 238.0 Violent crime rate in 2008 Urbana: 469.9 U.S. Average: 252.4 Violent crime rate in 2007 Urbana: 503.0 U.S. Average: 259.7 Violent crime rate in 2006 Urbana: 431.7

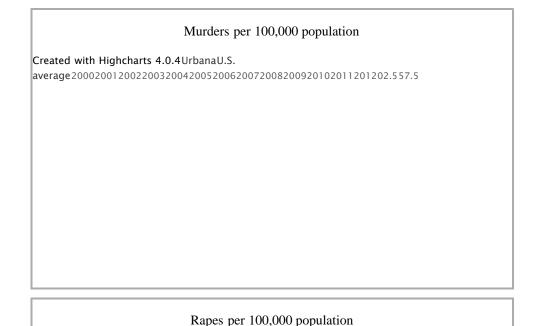








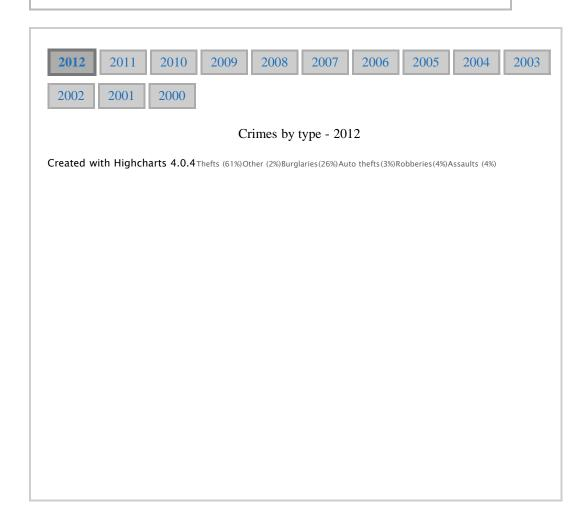
Latest news about crime in Urbana, IL collected exclusively by city-data.com from local newspapers, TV, and radio stations



me race in Oromia, filmors (IE). indicates, rapes, robbeties, as	sauns, ouigiaries, mens, auto mens, aison, iaw emorcement employees, ponce officers statistics
	Thefts per 100,000 population
	Created with Highcharts 4.0.4UrbanaU.S.
	average20002001200220032004200520062007200820092010201120120k2k4k
	Auto thefts per 100,000 population
	Created with Highcharts 4.0.4UrbanaU.S. average20002001200220032004200520062007200820092010201120120250500
	average20002001200220032004200320002007200820092010201120120230300
	Arson per 100,000 population
	Created with Highcharts
	4.0.42000200120022003200420052006200720082009201020112012010203040

City-data.com crime rate per 100,000 population Created with Highcharts 4.0.4UrbanaU.S. average 2000 2001 2002 2003 2004 2005 2006 2007 2008 2009 2010 2011 2012 025 0500
Full-time law enforcement employees in 2012, including police officers: 70 (54 officers) Officers per 1,000 residents here: 1.30 Illinois average: 2.76
Full-time law enforcement employees in 2011, including police officers: 69 (55 officers) Officers per 1,000 residents here: 1.33 Illinois average: 2.78
Full-time law enforcement employees in 2010, including police officers: 64 (50 officers) Officers per 1,000 residents here: 1.26 Illinois average: 2.78
Full-time law enforcement employees in 2009, including police officers: 68 (53 officers) Officers per 1,000 residents here: 1.33 Illinois average: 2.86
Full-time law enforcement employees in 2008, including police officers: 66 (53 officers) Officers per 1,000 residents here: 1.34 Illinois average: 2.90
Full-time law enforcement employees in 2007, including police officers: 68 (55 officers) Officers per 1,000 residents here: 1.42 Illinois average: 2.91
Full-time law enforcement employees in 2006, including police officers: 67 (54 officers) Officers per 1,000 residents here: 1.38 Illinois average: 2.91
Full-time law enforcement employees in 2005, including police officers: 65 (51 officers) Officers per 1,000 residents here: 1.31 Illinois average: 2.87
Full-time law enforcement employees in 2004, including police officers: 63 (50 officers) Officers per 1,000 residents here: 1.29 Illinois average: 2.88
Full-time law enforcement employees in 2003, including police officers: 63 (50 officers) Officers per 1,000 residents here: 1.31 Illinois average: 2.90

Full-time Law Enforcement Employees in Urbana
Created with Highcharts 4.0.4All employees Officers Civilians 2003 2004 2005 2006 2007 2008 2009 2010 2011 2012 050100
employees of meets et munistross 200 1200 3200 200 7200 200 320 1020 1120 120 120 100
Full-time Law Enforcement Employees (per 1,000 residents)
Created with Highcharts 4.0.4Urbanalllinois200320042005200620072008200920102011201212345
Full-time Law Enforcement Employees (per 1,000 residents) - Officers
Created with Highcharts 4.0.4Urbanalllinois2003200420052006200720082009201020112012123
Full-time Law Enforcement Employees (per 1,000 residents) - Civilians
Created with Highcharts 4.0.4Urbanalllinois200320042005200620072008200920102011201200.511.5



Zip codes: <u>61802</u>.

Discuss Urbana, Illinois (IL) on our hugely popular Illinois forum.

Back to: <u>Urbana, IL</u>, <u>Illinois</u>, <u>Illinois</u> smaller cities, <u>Illinois</u> small towns, <u>All cities</u>.

Back to the top

City-data.com does not guarantee the accuracy or timeliness of any information on this site. Use at your own risk. Some parts © 2014 Advameg, Inc.