### URBANA POLICE DEPARTMENT: 2017 TRAFFIC STOP UPDATE

### URBANA POLICE DEPARTMENT | CRIME ANALYSIS

**PRESENTERS:** 

Melissa Haynes Crime Analyst, Urbana Police Department

**Sylvia Morgan** Chief, Urbana Police Department



### Traffic Stop Task Force Recommendations | Update

### **Completed Recommendations**

- 1.1 √ Traffic stop category (motivation for stop)
- 1.2 √ Ongoing police implicit bias training
- 1.3 √ Traffic stop training
- 2.1 √ Hire crime analyst
- 2.2 √ <u>Open data portal</u> for traffic stops
- 2.3 √ City Council review traffic stop data bi-annually
- 2.4 √ Analysis of arrests from traffic stops
- 3.1 √ Examine disparity in outcomes from traffic stops
- 4.1 √ Cops Corner educational <u>video</u> (13:40 18:00)
- 4.2 √ Walk as One
- 4.4 √ Encourage participation in ride-alongs and Citizen Police Academy



http://www.urbanaillinois.us/sites/default/files/attachments/task-force-final-report-vol-i-main-report-ver151222\_1.pdf

3

### **Other Progress**

- Reduced Urbana City Code fines for possession of cannabis and paraphernalia
- Extended the length of time available to pay minimum fines in Section 1-18 of City Code, from 14 days to 60 days
- Random supervisory review of traffic stop videos
- Community Outreach Specialist



4

### **Traffic Stop Task Force Recommendations | Update**

### Q2 Follow-up

- UPD follow-up meetings with many council members
- Mayor's Office & HRO conducted three meetings with local pastors in community
- New traffic stops video filming to kick-off soon with HRO & UPD



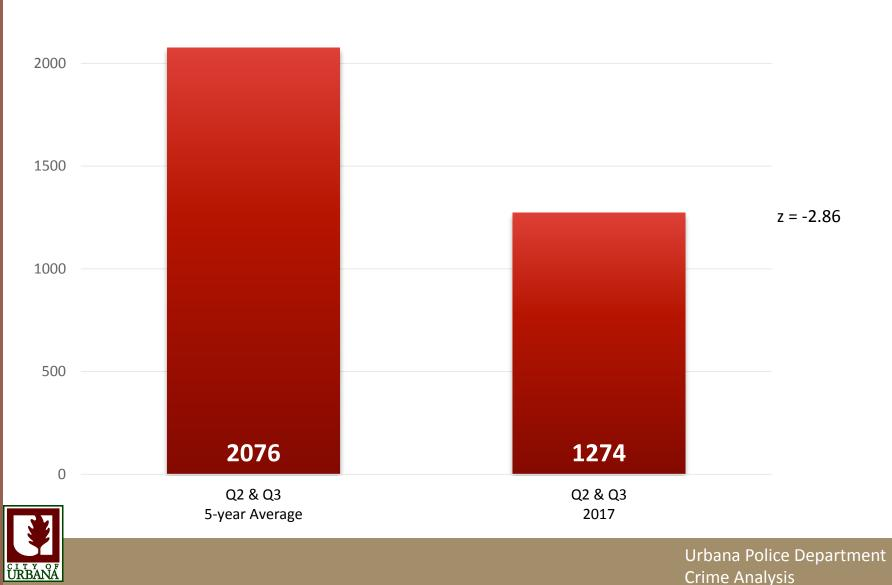
### Traffic Stop Data | Overview

- Quarterly dashboard
  - Number of stops
  - Reason and motivation
  - Disparity ratio
  - Outcomes
- Maps
- Next Steps

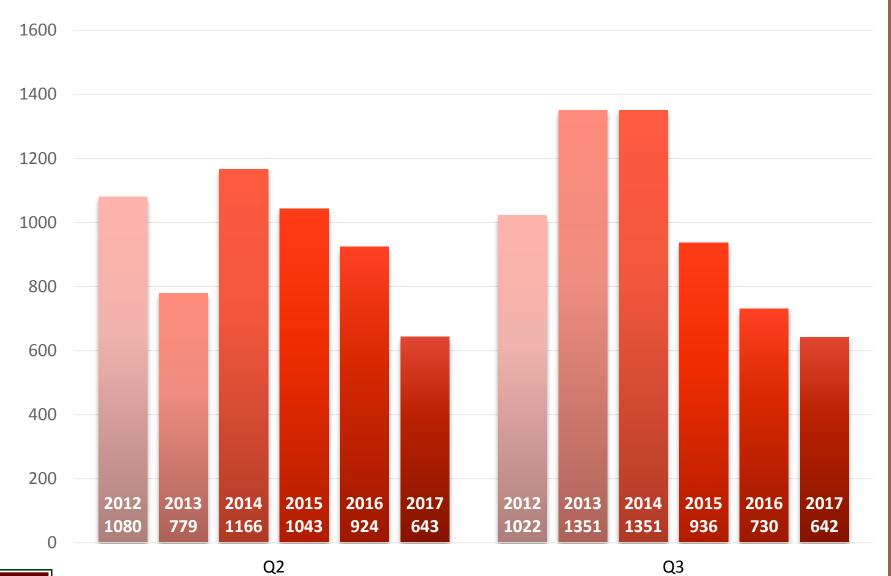


### Number of Traffic Stops

2500

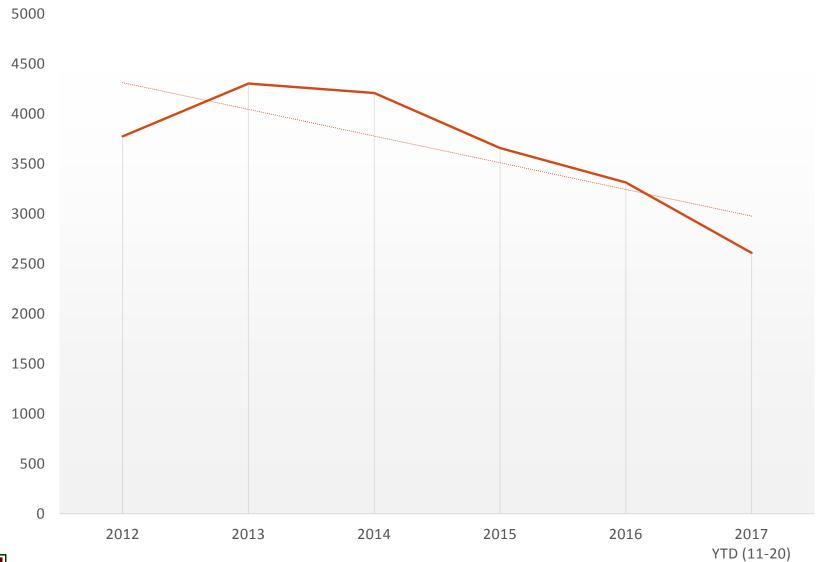


### Number of Traffic Stops





### Number of Traffic Stops

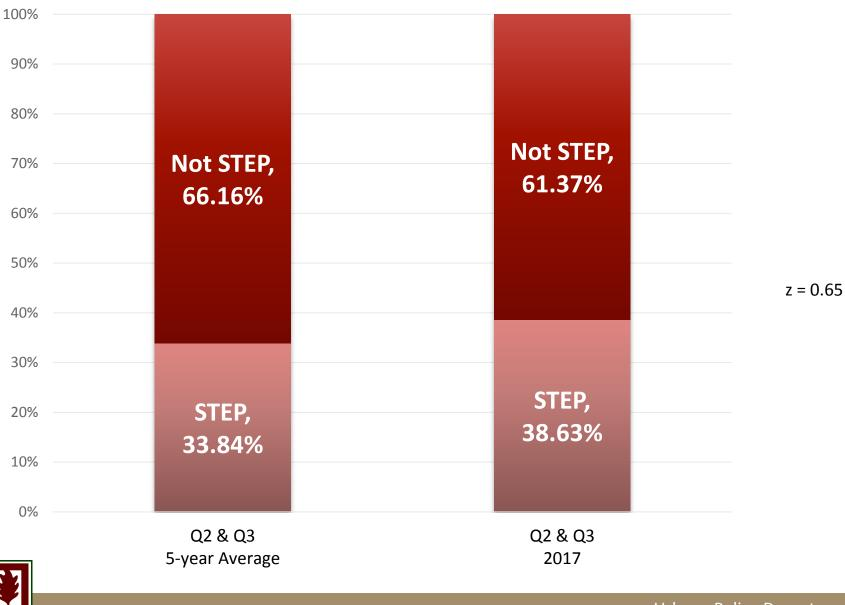




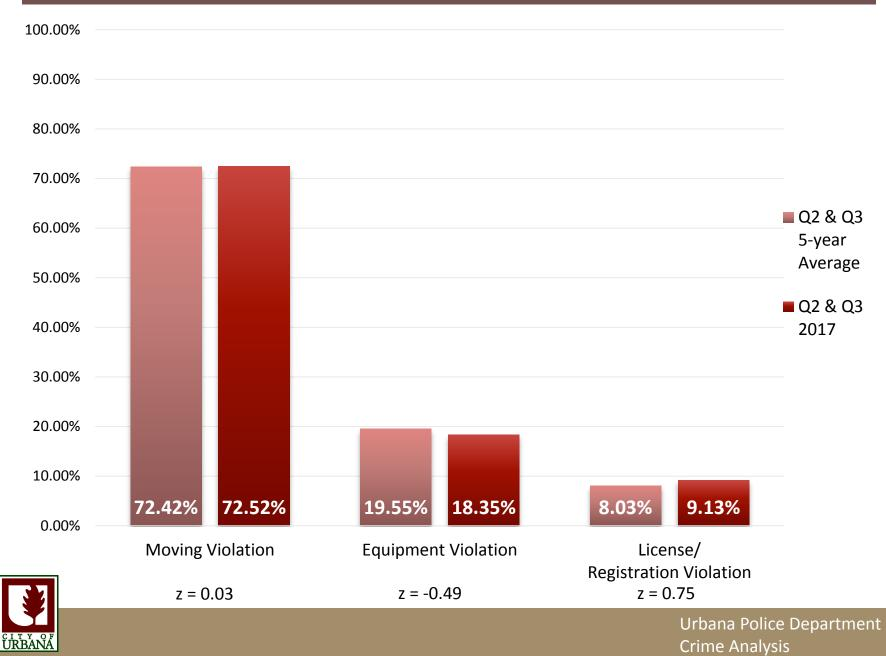
Urbana Police Department Crime Analysis

### **STEP Traffic Stops**

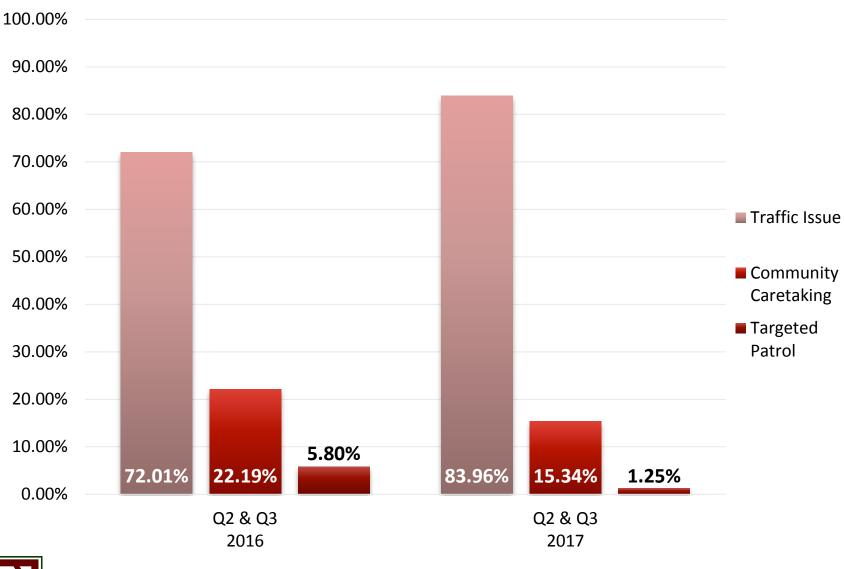
URBANA



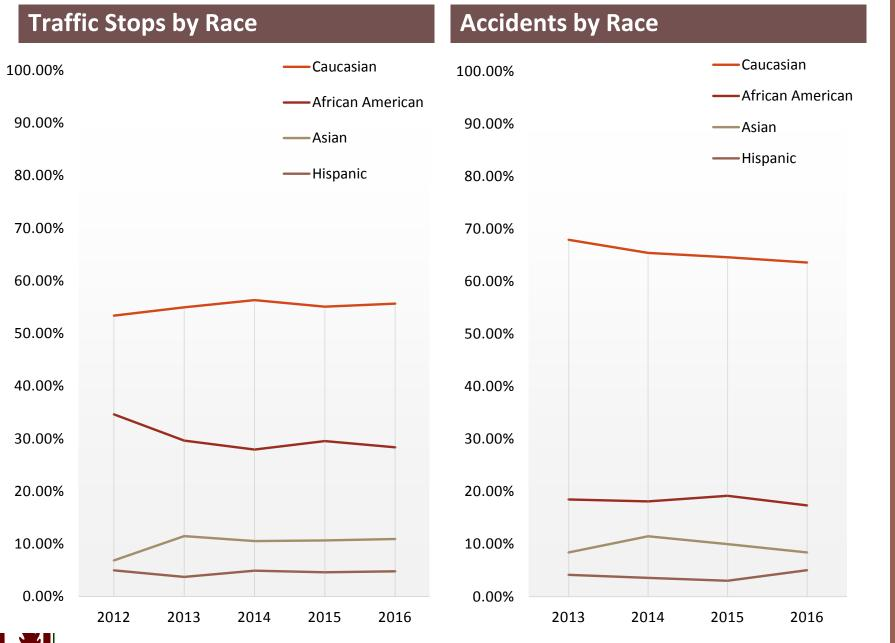
### **Reason for Stop**



### **Motivation for Stop**







URBANA

Urbana Police Department

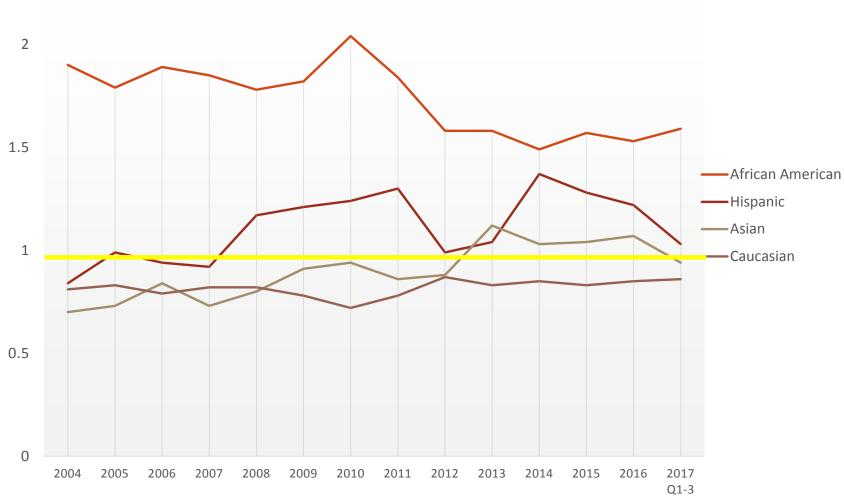
RACE

QF

### **DISPARITY RATIOS**

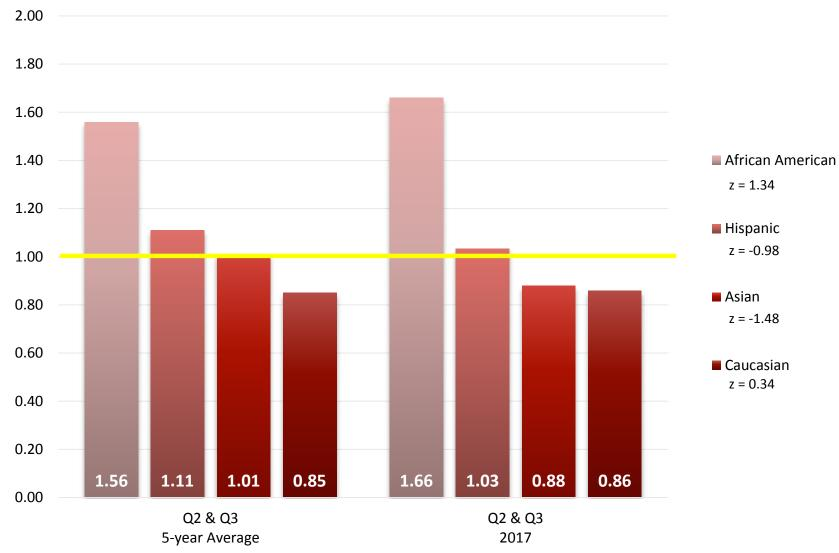
### **Disparity Ratios Update YTD**

2.5





### **Disparity Ratio**

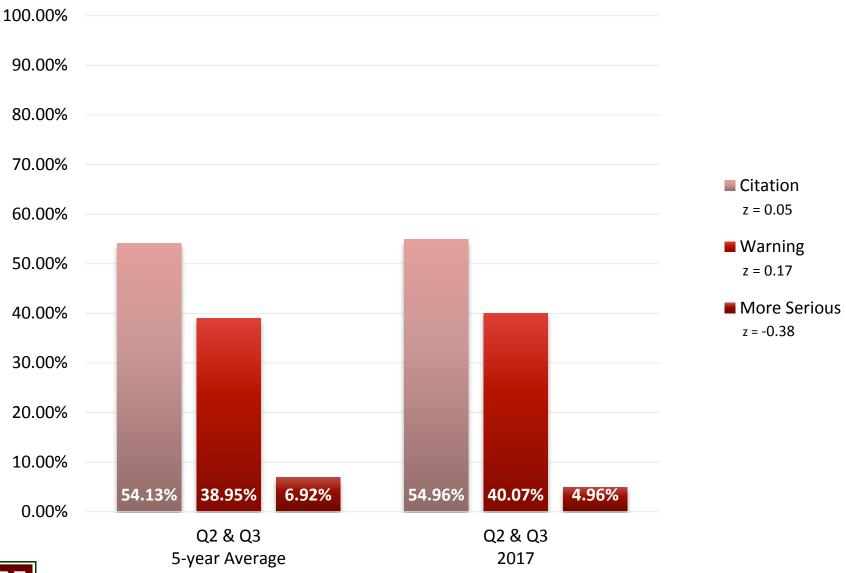




Urbana Police Department Crime Analysis

### **Outcomes of Stops**

**URBANA** 



OUTCOMES

### **Disparity Ratio of Outcomes**

Q2 & Q3			More	
2017	Citation	Warning	Serious	All Stops
Asian	53.02%	46.05%	0.93%	
	(114)	(99)	(2)	(215)
African	54.44%	37.14%	8.42%	
American	(362)	(247)	(56)	(665)
Hispanic	63.74%	31.87%	4.40%	
	(58)	(29)	(4)	(91)
Caucasian	56.28%	40.27%	3.45%	
	(717)	(513)	(44)	(1274)

	Citation			Warning Only		More Serious			
	Average 2012-2016	Q2 & Q3 2017	z-score	Average 2012-2016	Q2 & Q3 2017	z-score	Average 2012-2016	Q2 & Q3 2017	z-score
Asian	1.03	0.95	-0.88	1.09	1.16	-0.25	0.26		
African									
American	0.90	0.98	1.25	0.97	0.94	-1.04	1.94	1.79	-0.66
Hispanic	1.12	1.14	0.12	0.70			1.68		
Caucasian	1.04	1.01	-3.06	1.02	1.02	1.98	0.58	0.73	-0.21

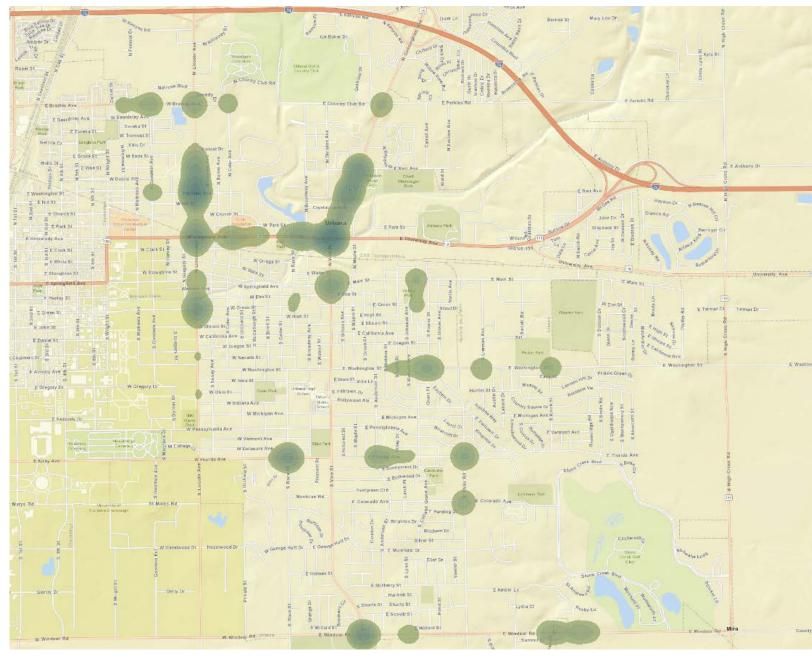


### Disparity Ratio, Q4 2015 – Q3 2017

Race	All	STEP	Non-STEP
African American	1.54	1.44	1.61
Asian	1.05	0.71	1.25
Caucasian	0.85	0.93	0.80
Hispanic	1.15	1.14	1.15
Number of Stops	6468	2432	4036

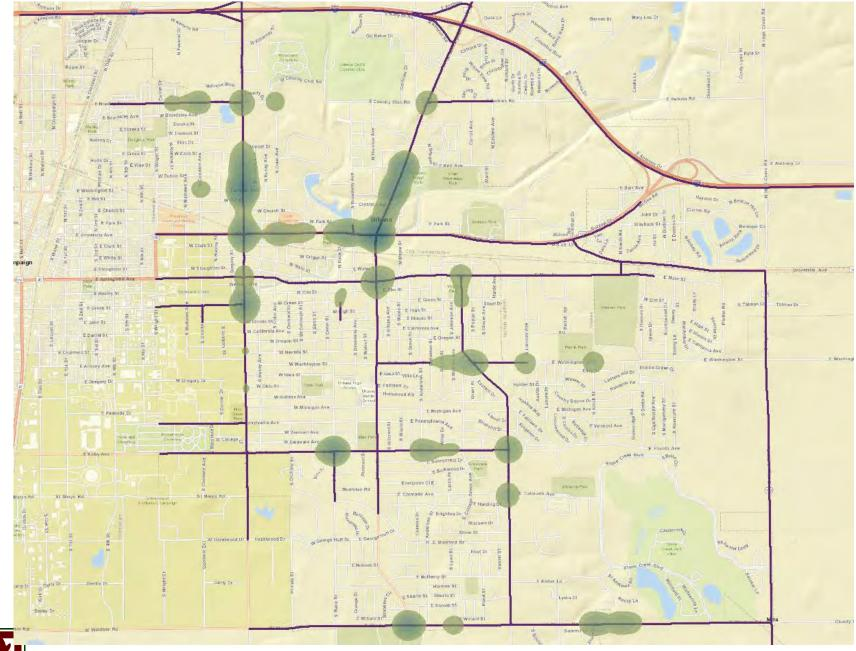


# DENSITY OF ALL TRAFFIC STOPS, Q4 2015 Q3 2017



CLTY OF URBANA

# Density of Traffic and Most-Travelled Roads

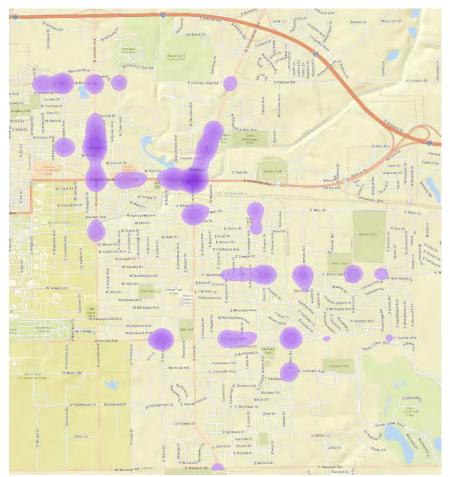


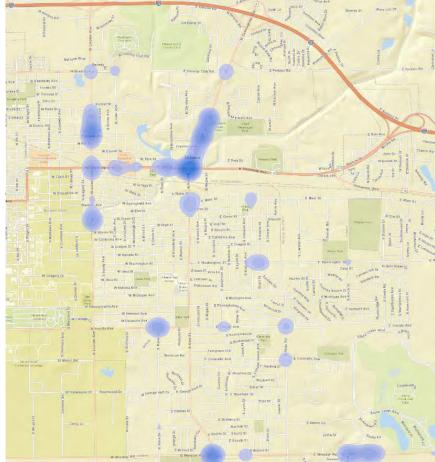


## DENSITY BY RACE, Q4 2015 - Q3 2017

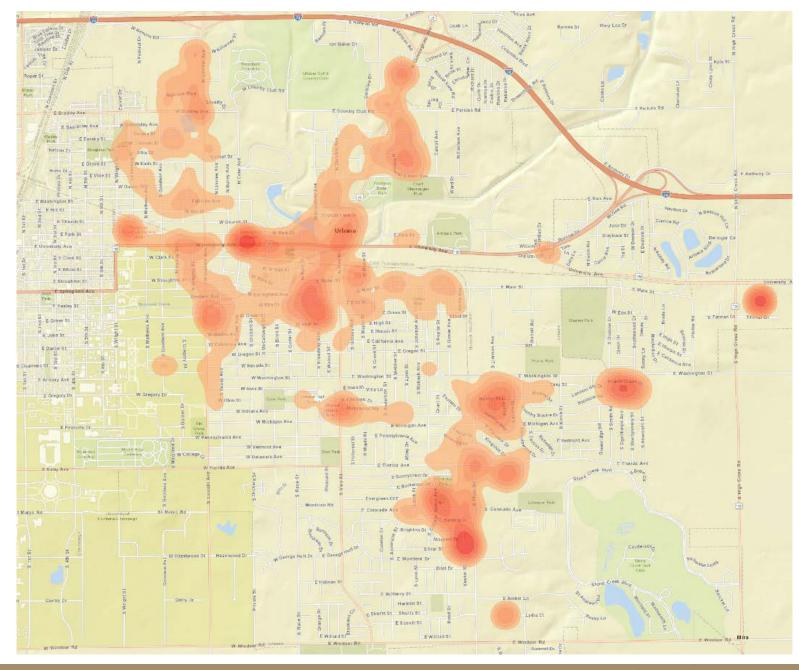
### African American Drivers

### **Caucasian Drivers**





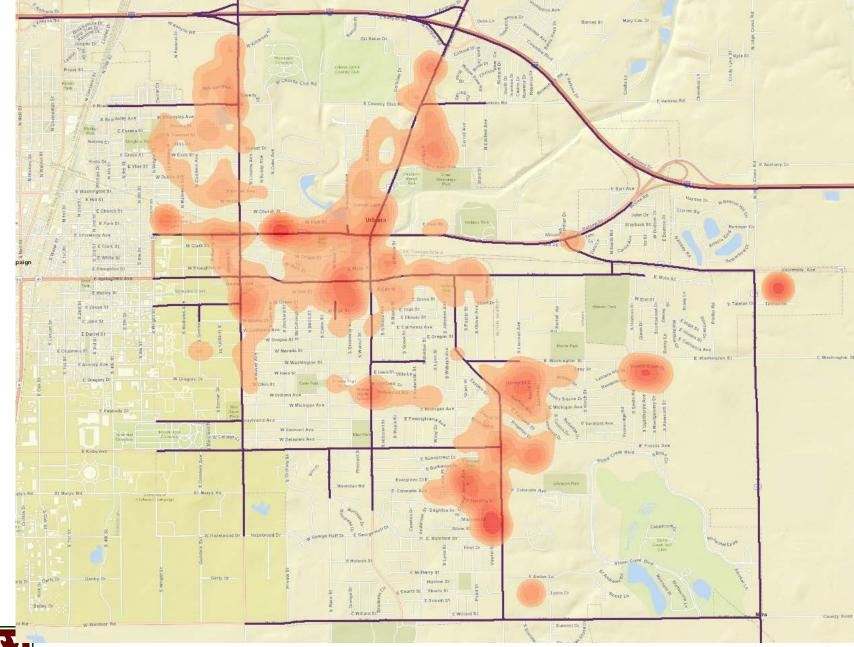




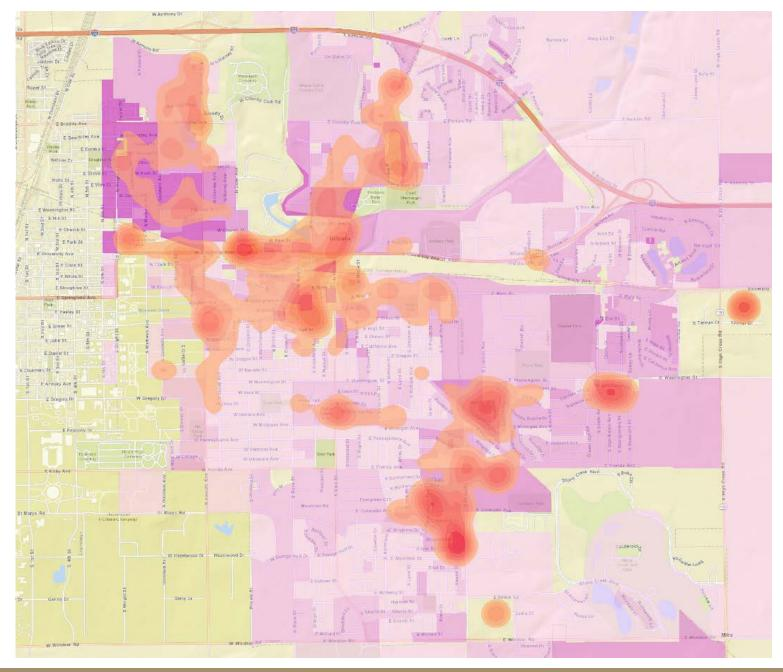
CLTY OF URBANA

Urbana Police Department Crime Analysis

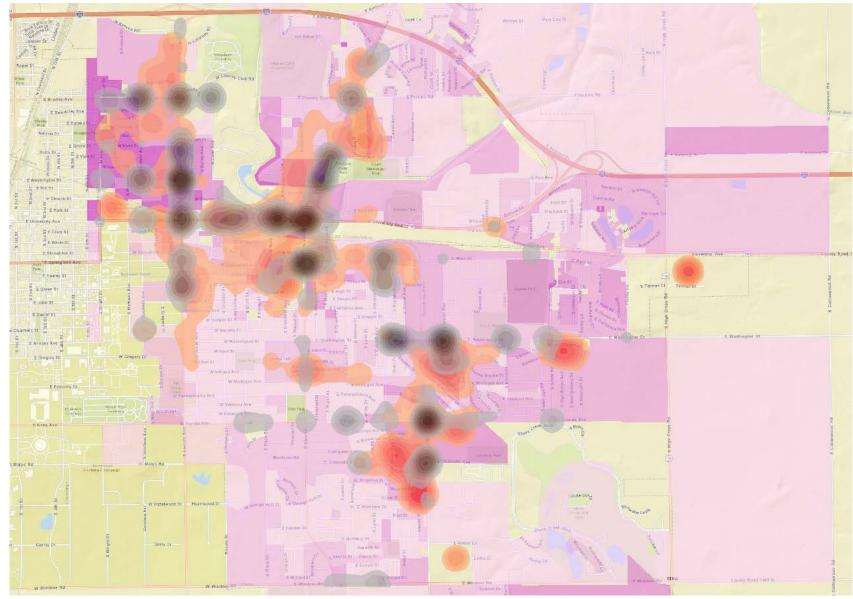




CITY OF URBANA









### Summary

Q2 & Q3 2017

- Significantly fewer traffic stops
- No change in motivation for stop, reason for stop, percentage of STEP traffic stops
- Increase in African American disparity ratio, decrease in Asian disparity ratio
  - Driven by Q2 disparity
  - Higher for non-STEP stops
- Fluctuations in disparity ratio for citation and warning outcomes, but remain close to 1.00
- Spatially, traffic stops of African American drivers concentrated in areas with high citizen-initiated calls for service and high African American Census population



Follow-up discussion: December 4

Data quality improvements: January 1

- "Beyond Scope" checkbox to be digitized
- Additional data entry for differentiation of search types

Mayor's Office & HRO

• Continuing discussions with local pastors and community members

HRO & UPD

• Traffic stop video filming to be scheduled

UPD & UIUC

 National Institute of Justice grant to include citizen surveys and interviews of key stakeholders and community members in hot spots



### URBANA POLICE DEPARTMENT: 2017 TRAFFIC STOP UPDATE

### URBANA POLICE DEPARTMENT | CRIME ANALYSIS

### **EMAIL QUESTIONS MAY BE DIRECTED TO:**

Melissa Haynes, Crime Analyst at crimeanalysis@urbanaillinios.us

